



'INTELLIGENT' PRESSURE- AND LEVEL TRANSMITTERS

For all industries



Series 2000

- "ALL STAINLESS" DESIGN
- **EASY CALIBRATION WITHOUT TEST PRESSURE** BY 3 PUSH BUTTONS
- ACCURACY 0,1%
- 4-20 mA AND HART® PROTOCOL
- ATEX 😥 II1G and IECEx 📴 and II 2 D
- WIDE RANGEABILITY
- LOCAL DISPLAY
- ADJUSTABLE DAMPING
- MORE THAN 50 DIFFERENT PROCESS CONNECTIONS









Description

The Series 2000 is a complete range of 'intelligent' pressure and level transmitters with local display and adjustment by three pushbuttons. The pushbuttons are used to set Zero and Span. Test pressures are not required for calibration.

The display which can indicate a number of chosen engineering units is also used during programming to assist the easy operation. Process temperatures can be shown and damping times can be adjusted from 0 to 25 secs. Also a 4-20 mA Current Simulation can be performed.

The Series 2000 is **fully temperature compensated**. Over 50 different process connections are available including many flush diaphragm designs. Options include ATEX (L) / IECEX proval or HART protocol.

HART® is a registered trademark of the HART Communication Foundation



Nijverheidsweg 5 P.O. Box 13 T: +31 521-591550 F: +31 521-592046 7991 CZ Dwingeloo 7990 AA Dwingeloo The Netherlands info@klay.nl



Series 2000

Description

The series 2000 pressure transmitter has been specially designed for measuring pressure in pulpand paper mills and similar industries where plugging is a problem. The transmitters are fully temperature compensated, and have very strong, flush mounted diaphragms. Zero and span can be adjusted without testpressure by 3 pushbuttons or by hand-held-terminal (HART®, option).



Specifications

Adjustment

Accuracy : 0,1% of adjusted span Measuring ranges : 0 - 0,1 bar to 0 - 100 bar

Output signal : 4 - 20 mA / 2-wire

HART® protocol (option) : by 3 pushbuttons or H.H.T. Power supply : 12 - 36 Vdc (Exi: 13 - 26,5 Vdc)

Protection grade : IP66 (Option: IP68)

: -20°C to +80°C (Option: 100°C) Process temperature

Ambient temperature : -20°C to +70°C* Wetted parts : AISI 316 (standard) Electronic housing : AISI 304 (Option AISI 316)

Process connections : See below. Also available

> PMC, Vega, E+H, etc... Specify code X..

Process connections



Weld-on nipple ø 33 mm





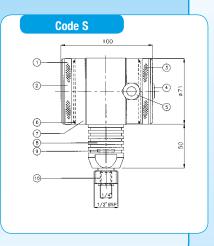
Dimensions (mm)

Code W

See page 6 for ordering code and ranges.

Parts description

- Push buttons + display (behind cover)
- **Cover with Venting**
- Venting Cable entry
- O-ring
- **Electronics housing**
- Foot with cooling fins
- O-ring (code W), code S = G1" thread
- 11. M8 Bolt
- 12. Diaphragm
- 13. Weld-on nipple ø 33 mm



Series 2000-SAN

Description

The 2000-SAN series are designed for all pressure and level measurements in the food and beverage, chemical and pharmaceutical industries. All hygienic process connections are available, most of them are according to the EHEDG, 3-A and FDA regulations. The transmitters are fully temperature compensated, and have very strong, flush mounted diaphragms. Zero and span can be adjusted without testpressure, over wide ranges, by 3 push-

buttons, or hand-held terminal (HART®, option).







Specifications

Adjustment

Power supply

External load

Accuracy : 0,1% of adjusted span Measuring ranges : 0 - 0.04 bar to 0 - 100 bar

Output signal : 4 - 20 mA / 2-wire

> HART® protocol (option) : by 3 pushbuttons or H.H.T. : 12 - 36 Vdc (Exi: 13 - 26,5 Vdc) : 600 Ohm / 24V to 1200 Ohm / 36V

Protection grade : IP66 (Option: IP68)

Process temperature : -20°C to +100°C (145° / 45 min)

Ambient temperature : -20°C to +70°C* : AISI 316 (standard) Wetted parts

Option : Hastelloy C, Tantalum or Goldplated

Electronic housing : AISI 304 (option AISI 316) Process connections : all industrial process connections

available (more than 50*)


Process connections



Milkcoupling (DN 25, 40 or 50)

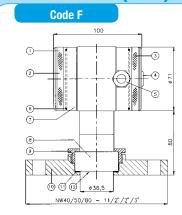


Code F Flange (DIN or ANSI)



Code W85 Weld-on nipple ø 85 mm

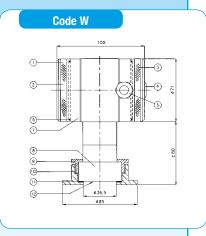
Dimensions (mm)



See page 6 for ordering code and ranges.

Parts description

- Push buttons + display (behind cover)
- Cover with venting
- Venting
- Cable entry
- O-ring
- **Electronics housing**
- Foot
- Lockring
- Weld-on nipple (W) or Flange (F)
- Packing
- 12. Flush diaphragm



Also available with separate (remote) electronics. Vented cable between processconnection and SS electronics housing, type: 2000-SAN-Cable

Peramic 'S' Series CER 2000

Description

The Peramic 'S', series CER-2000, is a pressure transmitter based on a ceramic measuring sensor. The CER-2000 series is fully temperature compensated and is made for all pressure applications in clean liquids, gases and vapours. The ceramic measuring cell can withstand high overpressures, and is sealed by an o-ring (viton as standard, other materials on request). Zero and span can be adjusted without testpressure over wide ranges, by 3 push-



buttons or by a hand-held terminal (HART®, option).

Specifications

Accuracy : 0,1% of adjusted span Measuring ranges : 0 - 2 bar to 0 - 400 bar Output signal : 4 - 20 mA / 2-wire

HART® protocol (option)

Adjustment : by 3 pushbuttons or H.H.T. Power supply : 12 - 36 Vdc (Exi: 13 - 26,5 Vdc)

Protection grade : IP66 (Option: IP68) Process temperature : -20°C to +90°C Ambient temperature : -20°C to +70°C* : ceramic (Al₂O₃) Measuring sensor

Sensor sealing : viton o-ring (standard) other

materials on request

Other wetted parts : AISI 316 (standard)

Electronic housing : AISI 304 (option AISI 316)

Process connections



(DIN 16288)

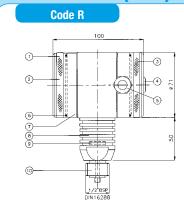


1/4" BSP F



1/4" NPT F

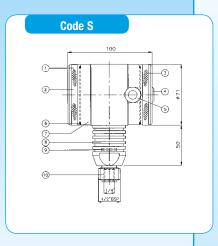
Dimensions (mm)



See page 6 for ordering code and ranges.

Parts description

- Push buttons + display (behind
- Cover with venting
- Venting
- Cable entry
- O-ring
- **Electronics housing**
- Foot with cooling fins
- Ceramic sensor
- 10. Process connection



General information series 2000

Calibration

As standard the Series 2000 is always equipped with a display and 3 pushbuttons for easy calibration. Both the measured and the calibrated value can be read locally. A full cali-bration can be completed using the three pushbuttons or with the optional handheld terminal (HART®), or with special software from Klay Instruments.

Zero and span can be calibrated very easy, without testpressure, also in vacuumranges. Linearisation can be made for various tankshapes like horizontal and conical tanks (P111). For all other adjustable points see table right.

The series 2000 will as standard be delivered with 2 closed covers, so the 3 pushbuttons and the standard display are behind the cover.

A cover with transparant plastic can be delivered as an option (I). In that case you can use the display as a local indicator.

> rogrammable Display with 3 pushbuttons (Standard)

Adjustable points

P101 Zero adjustment (4 mA)

P102 Span adjustment (20 mA)

P103 Cancel mounting position effect

P104 Adjustment pressure unit

(see conversion table)

P105 4 - 20 mA *

20 - 4 mA (reverse output)

P106 Damping adjustment (0 to 25 sec)

P107 Indication of processtemperature

(read out on display)

P108 0 = CELC °C *

1 = FAHR °F

P109 Read out on display:

0 = current (4 - 20 mA) *

1 = pressure unit

2 = percent %

Current simulation (4 - 20 mA) P110

P111 Linearisation

(Various tankshapes)

* = factory setting

Certificates and options

Temperature Compensation

All our transmitters are fully temperature compensated. All Klay transmitters with flush diaphragm are equipped with the unique KLAY Flush Diaphragm Technology. (Detailed documentation available).

For **High Temperature Applications** where the process temperature is continuously above 100°C we manufacture special transmitters with cooling fins to reduce the temperature (Series 2000-SAN with HT option). With a compact 2000-SAN transmitter with option HT we can go up to 200°C and with seperation by a cable between process connection and electronics housing (Type: 2000-SAN-Cable-HT) we can go up to 300°C continuously! The HT option is only available on series 2000-SAN (except range 1 and 2)



2000-SAN-HT





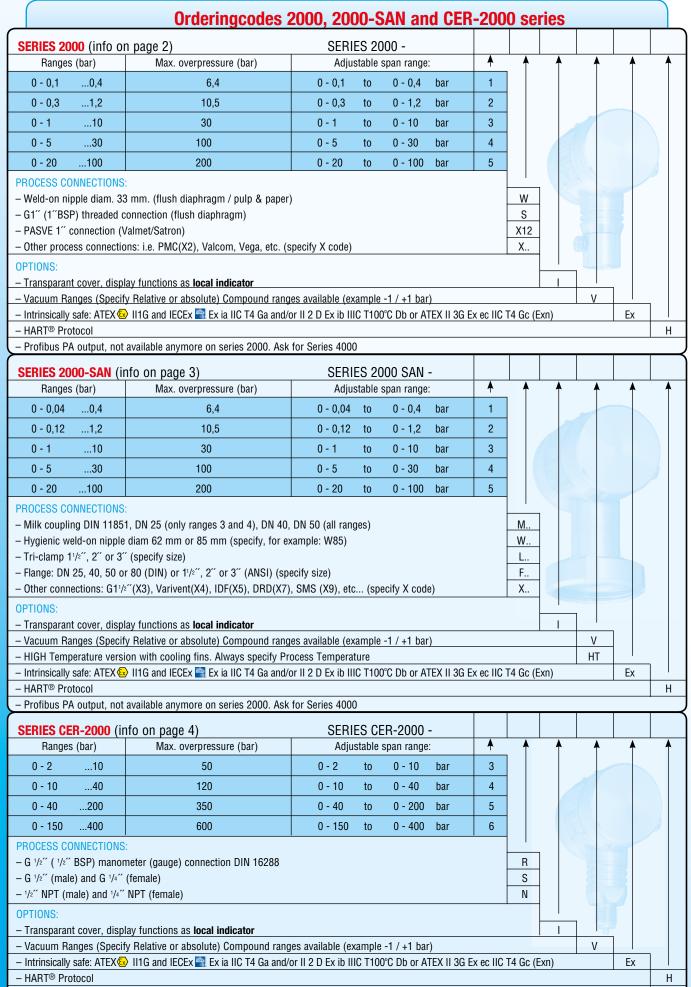












- Profibus PA output, not available anymore on series 2000. Ask for Series 4000